Plan Service Report

VERMONT MUNICIPAL EMPLOYEES RET SYSTEM For Period Ended March 31, 2015

1st Quarter 2015

Platinum Services Plan Service Report

For Plan Sponsor Use Only

ICMA-RC's Mission and Values Statement

We help public employees build retirement security.

We put clients first and serve them with excellence, integrity and leadership.

ICMA-RC's Service Commitment

At ICMA-RC, we recognize that our success is based on the quality of our relationships with employers and retirement plan participants. We know that the trust employers and their participants have in us is not to be taken lightly. Our customer-focused relationships are built on providing exceptional education, in good times and in bad, along with investment, retirement and plan administration solutions. We seek to maximize this experience by providing the best possible service, quality and value to plan sponsors and their employees as they build retirement security. We call this commitment Platinum Services.



1st Quarter 2015 Platinum Services Plan Service Report

I. Investment Due Diligence Review

II. Plan Activity

III. Fee Disclosure



IMPORTANT NOTICE: If your plan makes available VT Funds, note that these funds do NOT invest directly in Vantagepoint or third party mutual funds. Data presented on the VT Vantagepoint Funds is for the funds in which your plan invests and is inclusive of all fees. Data presented on VT Funds that invest in funds of other fund companies is for the underlying fund and also is inclusive of all fees. Reference to such underlying fund non-performance data by VT Funds is for reference only and NOT reflective of the returns of the corresponding VT Funds.

I. Investment Due Diligence Review

1st Quarter 2015

Platinum Services Plan Service Report

Past performance is no guarantee of future results.

Please read Making Sound Investment Decisions: A Retirement Investment Guide and the accompanying VantageTrust Fund Fees and Expenses document ("Guide") carefully for a complete summary of all fees, expenses, investment objectives and strategies, and risks before investing. For a current Guide, contact ICMA-RC by calling 800-669-7400 or log into your account at <u>www.icmarc.org</u>.

Platinum Services Plan Service Report

1st Quarter 2015

Economic Commentary

Reports on the U.S. economy were mixed in the first quarter. According to the first estimate from the Bureau of Economic Analysis, real GDP grew in the first quarter of 2015 by 0.2%. Manufacturing and nonmanufacturing activities, as measured by their respective ISM Indexes, declined, on average, in the first quarter of 2015 compared to the previous quarter. Retail sales growth turned positive in March after three months of decline previously. Existing home sales declined, on average, in the first quarter of 2015 compared to the fourth quarter of 2014, while new home sales increased over the same period.

- Nonfarm payrolls averaged 197,000 new jobs per month in the first quarter of 2015, down from the average of 324,000 new jobs in the fourth quarter. The unemployment rate was 5.5% at the end of the first quarter, down from 5.6% at the end of 2014. The labor force participation rate was unchanged at 62.7%.
- U.S. manufacturing conditions in the first quarter of 2015 lagged those of the prior quarter, as the ISM Manufacturing Index averaged 52.6 in the first quarter of 2015 versus 56.9 in the fourth quarter of 2014. Weak global demand and the stronger U.S. dollar contributed to the decline. The March report was the fifth consecutive monthly decline in the ISM Manufacturing Index. Similarly, the ISM Nonmanufacturing Index declined in the first quarter of 2015, with an average of 56.7 versus 57.4 in the fourth quarter of 2014. Both indexes remain above 50 percent, which generally indicates expansion; below 50 percent generally indicates contraction.
- Sales of <u>existing homes</u> averaged 4.97 million annualized units in the first quarter of 2015 versus an average of 5.06 million annualized units in the fourth quarter of 2014. <u>Sales of new homes</u> in the quarter averaged 512.7 thousand annualized units in the first quarter of 2015, up from the monthly average of 471.0 thousand annualized units sold in the fourth quarter of 2014.
- The S&P/Case-Schiller National composite index of home prices increased 0.1% in February, reversing declines in the previous three months. The index was up 4.2% over the last year.



First Quarter 2015 Economic Review

Domestic Equity Markets

U.S. equity markets returns were generally positive in the first quarter of 2015 as reflected in the performance of selected major market indexes. The S&P 500 Index gained 0.95% and was outperformed by mid- and small-cap stock indexes. Six of the ten S&P sectors produced positive returns in the quarter.

- The S&P 500 Index closed at 2,067.89, which represented a gain of 0.95% for the quarter.
- Small-cap stocks outperformed large- and mid-cap stocks as the small-cap Russell 2000 Index gained 4.32%, the Russell Midcap Index returned 3.95%, and the large-cap S&P 500 Index rose 0.95%.
- U.S. growth stocks outperformed value stocks across marketcaps, as the Russell 3000 Growth Index gained 4.05% versus a -0.51% decline in the Russell 3000 Value Index.
- Six of the ten S&P 500 sectors gained in the quarter, led by Health Care which gained 6.53%, and Consumer Discretionary which rose 4.80%. Utilities and Energy were the biggest decliners losing -5.17% and -2.85% respectively.

Morningstar Returns for Domestic Equity Funds--1st Quarter 2015*

	Value	Blend	Growth
Large-Cap	0.18%	1.13%	3.45%
Mid-Cap	2.58%	3.29%	5.35%
Small-Cap	2.28%	3.60%	5.78%

Morningstar Returns for Domestic Equity Funds--1 Year Ending 3/31/2015*

	Value	Blend	Growth
Large-Cap	7.86%	10.34%	13.30%
Mid-Cap	8.89%	8.76%	11.20%
Small-Cap	3.94%	6.03%	8.06%

*See disclosure at end of chapter



Past performance is no guarantee of future results

For Plan Sponsor Use Only

First Quarter 2015 Economic Review

Fixed Income Markets

All Barclays fixed income indexes posted positive returns in the first quarter of 2015 as interest rates declined during the quarter. The Treasury yield curve flattened as rates on 2-year through 30-year U.S. government notes fell. The 2-year rate fell from 0.66% to 0.56% and the 30-year rate fell from 2.75% to 2.53%. In its March 2015 statement, the Federal Reserve removed the word "patient" and stated it will take a "balanced approach" to any Fed Funds target rate range increases, consistent with their mandates on employment and inflation.

- At the end of the first quarter, the 10-year Treasury note yield was 1.93%, down from 2.17% at the end of the previous quarter.
- Barclays U.S. Treasury Long Index gained 3.96% in the quarter, reflecting the rise in long term bond prices as yields fell.
- Barclays U.S. Corporate High Yield Index gained 2.52% as the high yield market rebounded from negative performance in the prior quarter.
- Barclays U.S. Treasury Inflation Protected Securities ("TIPS") gained 1.42% as inflation, as measured by the Consumer Price Index ("CPI"), turned positive in February and March 2015, after negative figures were reported in the previous three months.
- The Barclays U.S. Aggregate Bond Index, a broad measure of the U.S. investment grade fixed income market, rose 1.61% in the first quarter.

Past performance is no guarantee of future results

Morningstar Returns for Domestic Fixed Income Funds--Period Ending 3/31/2015*

Category	Quarter	Year
Ultrashort Bond	0.21%	0.33%
Short Government Short-Term Bond	0.59% 0.79%	1.25% 1.27%
Inflation-Protected Bond	1.10%	1.30%
Intermediate Government Intermediate-Term Bond	1.09% 1.54%	4.30% 4.75%
Long Government Long-Term Bond	3.50% 2.78%	18.03% 13.61%
High Yield Bond	2.25%	0.75%

*See disclosure at end of chapter



First Quarter 2015 Economic Review

International Equity Markets

The stock markets of developed market countries outside of the U.S., as well as emerging market countries, generally provided positive returns to U.S. dollar investors in the first quarter. Non-U.S. developed markets generally outperformed emerging markets for the quarter. Worldwide, stocks advanced amid rising merger and acquisition activity, heightened central bank stimulus measures, and signs of renewed economic growth in Europe and Japan.

- In the first quarter, the U.S. dollar gained 12.7% versus the Euro, 5.1% versus the British Pound, and 0.3% versus the Japanese Yen. A stronger U.S. dollar generally reduces the returns for dollarbased investors holding non-U.S. dollar denominated securities.
- For U.S. dollar-based investors, developed international markets as measured by the MSCI EAFE NR Index gained 4.88% in the quarter, while emerging markets as measured by MSCI EM NR Index gained 2.24%.
- Performance was positive for most countries in the quarter in developed foreign markets, represented by their respective MSCI NR Country Indexes for U.S. dollar-based returns. Among large developed markets, the best performers were Japan (10.21%), Germany (8.28%), and Italy (6.84%). The UK (-0.96%) and Spain (-0.57%) were the only countries with negative returns.
- Performance was generally positive in the quarter in emerging market countries' equity markets, represented by their respective MSCI NR Country Indexes for U.S. dollar-based returns. Among large emerging markets, Russia (18.61%), China (8.12%), and India (5.40%) had positive returns, while Brazil (-14.64%) had negative returns.

Past performance is no guarantee of future results

Morningstar Returns for International Equity Funds--1 Year Ending 3/31/2015*

Category	Quarter	Year
Foreign Large Value Foreign Large Blend Foreign Large Growth	4.11% 4.70% 5.07%	-3.33% -0.76% 1.36%
Foreign Small/Mid Value Foreign Small/Mid Growth	4.56% 5.28%	-4.86% -2.02%
Diversified Emerging Mkts	1.13%	-1.18%
World Allocation	1.88%	1.94%

*See disclosure at end of chapter

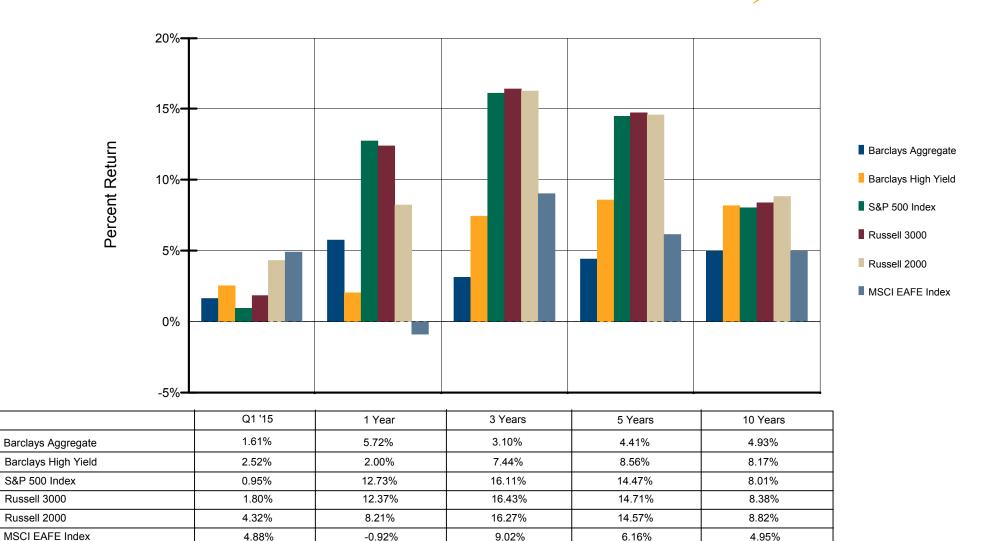


1st Quarter 2015

Capital Markets Returns

Platinum Services Plan Service Report

1st Quarter 2015



Periods greater than one year represent annualized performance.

Past performance is no guarantee of future results.



RHS Fund Structure^{1,2}

Platinum Services Plan Service Report

Retirement Focused Investing – RHS Plans

		U.S. STOCK		TARGET-RISK/TARGET-DATE
	Value	Blend	Growth	10 funds in asset category. See Fund Summary pages for names of all funds in asset category.
d)				
Large				
				GUARANTEED LIFETIME INCOME
Mid				
_				BALANCED
Small				

STABLE VALUE/CASH MANAGEMENT	BOND	INTERNATIONAL/GLOBAL STOCK	SPECIALTY

All data on page is as of March 31, 2015

See disclosure at end of chapter. This is a list of funds available for all RHS plans with more than five participants.

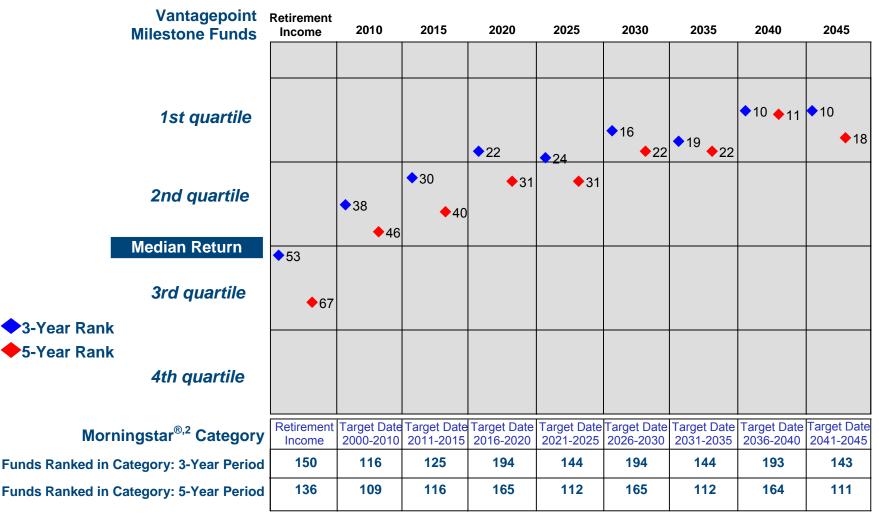


Vantagepoint Milestone Funds^{1,5,13}

Platinum Services Plan Service Report

1st Ouarter 2015

Morningstar^{®,2} Three- and Five-Year Rankings as of 3/31/2015



Number next to each diamond represents a percentile rank within the appropriate Morningstar style category universe of funds. The percentile ranking is based on Total Return relative to funds in the same Morningstar category. The highest (or most favorable) percentile rank is 1 and the lowest (or least favorable) percentile rank is 100. The top-performing fund in a category will always receive a rank of 1. Past performance is no guarantee of future results. Please be advised that with "Fund of Funds" arrangements such as the Vantagepoint Milestone Funds, additional underlying fees may apply. Please read Making Sound Investment Decisions: A Retirement Investment Guide ("Guide") carefully for a complete summary of all fees, expenses, investment objectives and strategies, and risks. Investors should carefully consider this information before investing.

For Plan Sponsor Use Only

11



VT Vantagepoint Milestone Funds^{1,5,13}

Platinum Services Plan Service Report

1st Quarter 2015

Underlying Vantagepoint Fund Target Allocations as of 3/31/2015

		FundsVantagepoint Milestone Funds								
EQUITY	Ret Inc	2010	2015	2020	2025	2030	2035	2040	2045	2050
Emerging Market										
International 1	00.0 6.30%	1.36% 6.90%	1.77%	2.06%	2.51%	2.90%	3.24%	3.49%	3.75%	3.75%
Discovery	0:35% 3.90%	0.18% 4.68%	8.57% 0.49%	10.06%	11.48%	13.28%	15.21%	40 700/		
Aggressive Opportunities	2:35%	0.18% 4.89%	5.11% 0.49%	0.58% 6.08%	0:66%	0:77 %		16.73%	17.45%	17.45%
Mid/Small Company Index	7.35%	7.05%	6.24%	0.58% 7.15%	6.92% 0.66%	8.02%	0.14%	0:96%	1:00%	1:00%
Select Value	7.35%	8.46%	7.48%		8.43%	0.77%	9.14%	10.00%	10.45%	10.45%
	7.00%		9.76%	8.98%	10.05%	10.27%	11.36%	0.96%	1.00%	1.00%
Growth	5.60%	9.55%	_	11.82%		10.41%		12.18%	13.90%	13.90%
Growth & Income	10.50%	5.93%	12.00%		14.15%		11.58%			
Equity Income		10.08%	4.77%	13.00%		16.21%		12.41%	11.45%	11.45%
MULTI-STRATEGY	20.60%		6.90%	4.31%	14.20%		18.93%			
Diversifying Strategies	20.00%			4.38%			1010070	21.87%		
FIXED INCOME		21.61%	19.28%		4.17% 2.01%	15.00%			24.00%	24.00%
High Yield Bond				18.73%		3.47% 0.68%	15.00%	_		
Inflation Focused	26.30%				16.25%		8: 79 %	15.00%		
Core Bond Index		18.95%	16.65%	11.69%	7.05%	13.48%	0.19% 9.73%	1.30%	15.00%	15.00%
	0.0				7.85%	3.97%	0.77%	4.14%	1.00%	1.00%
Low Duration Bond		1	•	•	•	•		1	•	•

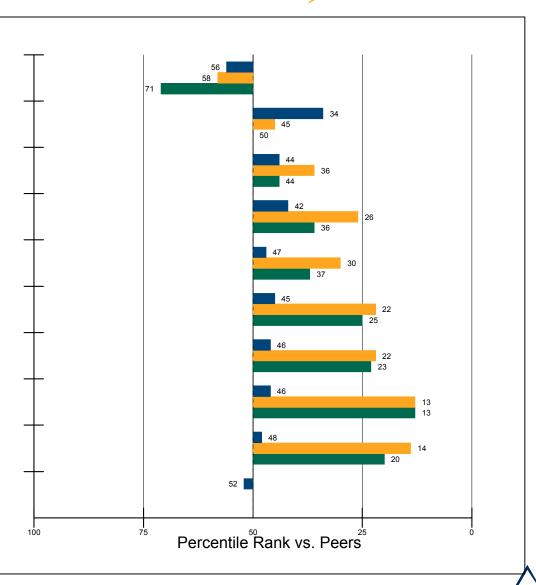
All data on page is as of March 31, 2015

See disclosure at end of chapter.



Morningstar Ratings vs. Peers^{1,2}

Participant Fund Overall Asset Usage Morningstar Allocation (All Plans) (All Plans) Rating² Vantagepoint Milestone Ret Inc 12.05% 13.95% *** Vantagepoint Milestone 2010 11.79% 11.13% *** Vantagepoint Milestone 2015 17.42% 16.42% *** Vantagepoint Milestone 2020 22.32% 19.47% *** Vantagepoint Milestone 2025 17.32% 17.25% *** Vantagepoint Milestone 2030 **** 10.64% 11.11% 5.58% Vantagepoint Milestone 2035 6.37% *** Vantagepoint Milestone 2040 *** 2.21% 3.10% Vantagepoint Milestone 2045 0.66% 1.16% *** Vantagepoint Milestone 2050 0.01% 0.02% NA 1 Year 5 Year 3 Year



All data on page is as of March 31, 2015

Page includes Morningstar® data for actively managed registered funds in plans with more than five participants. See disclosure at end of chapter.



Platinum Services Plan Service Report

1st Quarter 2015

Fund Focus List^{1,2}

March 31, 2015

Criteria	Criterion Benchmark*	Vantagepoint Milestone Ret Inc	Vantagepoint Milestone 2010	Vantagepoint Milestone 2015	Vantagepoint Milestone 2020	Vantagepoint Milestone 2025
% of Assets		12.05%	11.79%	17.42%	22.32%	17.32%
% of Participants		13.95%	11.13%	16.42%	19.47%	17.25%
Overall Morningstar Star Rating ²	3 or higher	3	3	3	4	3
3-Year Morningstar Star Rating ²	3 or higher	3	3	3	4	4
3-Year Performance Pct. Rank in Category ²	75 th percentile or better	58%	45%	36%	26%	30%
1-Year Performance Pct. Rank in Category ²	75 th percentile or better	56%	34%	44%	42%	47%
3-Month Performance Pct. Rank in Category ²	75 th percentile or better for 5 of last 8 quarters	6	6	6	6	6
Manager Change	None in last 12 months	No	No	No	No	No
Morningstar Category Change	None in last 12 months	No	No	No	No	No
Metrics Met		7 of 7	7 of 7	7 of 7	7 of 7	7 of 7

Data above are some metrics a plan sponsor may consider in reviewing funds in their retirement plans. Additional data as deemed appropriate by the plan sponsor should be considered when conducting a comprehensive review of funds. Page includes Morningstar® data for actively managed registered funds in plans with more than five participants. If your plan makes available VT Funds, note that these funds do not invest directly in Vantagepoint and other third-party funds. The information included here reflects the performance of the Vantagepoint Fund Investor, Investor M or II Shares to approximate the performance of the VT Vantagepoint Funds with the 0.25% Plan & Participant Service Fees charged at the VantageTrust level. The actual underlying funds of the VT Vantagepoint Funds are the Vantagepoint Fund T or TM Shares.

For Plan Sponsor Use Only

Platinum Services Plan Service Report

Building Retirement Security

1st Quarter 2015

Fund Focus List^{1,2}

March 31, 2015

Criteria	Criterion Benchmark*	Vantagepoint Milestone 2030	Vantagepoint Milestone 2035	Vantagepoint Milestone 2040	Vantagepoint Milestone 2045
% of Assets		10.64%	5.58%	2.21%	0.66%
% of Participants		11.11%	6.37%	3.10%	1.16%
Overall Morningstar Star Rating ²	3 or higher	4	4	4	4
3-Year Morningstar Star Rating ²	3 or higher	4	4	4	4
3-Year Performance Pct. Rank in Category ²	75 th percentile or better	22%	22%	13%	14%
1-Year Performance Pct. Rank in Category ²	75 th percentile or better	45%	46%	46%	48%
3-Month Performance Pct. Rank in Category ²	75 th percentile or better for 5 of last 8 quarters	7	6	8	8
Manager Change	None in last 12 months	No	No	No	No
Morningstar Category Change	None in last 12 months	No	No	No	No
Metrics Met		7 of 7	7 of 7	7 of 7	7 of 7

Data above are some metrics a plan sponsor may consider in reviewing funds in their retirement plans. Additional data as deemed appropriate by the plan sponsor should be considered when conducting a comprehensive review of funds. Page includes Morningstar® data for actively managed registered funds in plans with more than five participants. If your plan makes available VT Funds, note that these funds do not invest directly in Vantagepoint and other third-party funds. The information included here reflects the performance of the Vantagepoint Fund Investor, Investor M or II Shares to approximate the performance of the VT Vantagepoint Funds with the 0.25% Plan & Participant Service Fees charged at the VantageTrust level. The actual underlying funds of the VT Vantagepoint Funds are the Vantagepoint Fund T or TM Shares.

For Plan Sponsor Use Only

1st Quarter 2015

IMPORTANT NOTICE: If your plan makes available VT Funds, note that these funds do NOT invest directly in Vantagepoint or third party mutual funds. Data presented on the VT Vantagepoint Funds is for the funds in which your plan invests and is inclusive of all fees. Data presented on VT Funds that invest in funds of other fund companies is for the underlying fund and also is inclusive of all fees. Reference to such underlying fund non-performance data by VT Funds is for reference only and NOT reflective of the returns of the corresponding VT Funds.



1st Quarter 2015

Platinum Services Plan Service Report

Fund past performance, as shown, is no guarantee of how the fund will perform in the future. The performance shown has been annualized for periods greater than one year. Investment returns and principal value will fluctuate, so that an investor's shares, when redeemed, may be worth more or less than their original cost. For current performance, contact ICMA-RC by calling 800-669-7400 or by visiting <u>www.icmarc.org</u>.

Fund Performance^{1,2}

Target-Risk/Target-Date Fund Returns

Morningstar[®] Star Rating 1 Yr 3 Yr 5 Yr 10 Yr **Rtrn Since** Inception **Fund Name** Overall 3 Year 5 Year 10 Year Return Return Return Inception Date Return Vantagepoint Milestone Ret Inc^{5,12} 3 3 3 3 4.20 4.77 5.12 4.57 4.39 1/3/2005 Barclays U.S. Intermediate Aggregate Bond Index 4.24 2.41 3.62 4.54 Milestone Ret Income Custom Benchmark 7.27 6.09 6.60 5.61 Morningstar Retirement Income 4.22 4.87 5.56 4.26 Vantagepoint Milestone 2010^{5,12} 3 3 3 3 5.17 1/3/2005 4.96 6.65 6.73 5.43 Barclays U.S. Intermediate Aggregate Bond Index 4.24 2.41 4.54 3.62 Milestone 2010 Custom Benchmark 8.25 7.84 8.45 6.51 Morningstar Target Date 2000-2010 4.32 6.13 6.53 4.83 Vantagepoint Milestone 2015^{5,12} 3 3 3 3 5.23 7.53 7.47 5.79 5.49 1/3/2005 Barclays U.S. Intermediate Aggregate Bond Index 4.24 2.41 3.62 4.54 S&P 500 Index 12.73 16.11 8.01 14.47 Milestone 2015 Custom Benchmark 8.51 9.29 9.29 6.67 Morningstar Target Date 2011-2015 4.76 7.01 7.10 4.52 Vantagepoint Milestone 2020^{5,12} 3 5.77 4 4 4 5.69 8.65 8.23 6.08 1/3/2005 S&P 500 Index 12.73 16.11 14.47 8.01 Milestone 2020 Custom Benchmark 9.21 10.45 10.20 6.93 Morningstar Target Date 2016-2020 5.29 7.39 7.60 5.10

All data on page is as of March 31, 2015

See disclosure at end of chapter.

Fund Performance^{1,2}

Target-Risk/Target-Date Fund Returns

Morningstar[®] Star Rating 1 Yr 3 Yr 5 Yr 10 Yr **Rtrn Since** Inception **Fund Name** Overall 3 Year 5 Year 10 Year Return Return Inception Date Return Return Vantagepoint Milestone 2025^{5,12} 3 4 3 3 6.03 9.69 9.01 6.39 6.04 1/3/2005 S&P 500 Index 12.73 16.11 14.47 8.01 Milestone 2025 Custom Benchmark 9.91 7.17 11.60 11.09 Morningstar Target Date 2021-2025 5.79 8.80 8.77 5.75 Vantagepoint Milestone 2030^{5,12} 6.30 1/3/2005 6.46 10.63 9.76 6.67 4 4 4 S&P 500 Index 12.73 16.11 14.47 8.01 7.40 Milestone 2030 Custom Benchmark 10.61 12.75 11.98 6.12 5.55 Morningstar Target Date 2026-2030 9.18 8.83 Vantagepoint Milestone 2035^{5,12} 4 4 4 3 6.73 11.56 10.49 6.96 6.57 1/3/2005 S&P 500 Index 12.73 16.11 14.47 8.01 Milestone 2035 Custom Benchmark 11.32 13.96 12.91 7.66 Morningstar Target Date 2031-2035 6.46 10.30 9.79 6.22 Vantagepoint Milestone 2040^{5,12} 4 6.83 12.28 11.06 7.17 6.79 1/3/2005 4 4 S&P 500 Index 12.73 16.11 14.47 8.01 Milestone 2040 Custom Benchmark 9.89 14.77 12.90 7.51 Morningstar Target Date 2036-2040 6.65 10.26 9.56 5.93

All data on page is as of March 31, 2015

See disclosure at end of chapter.



1st Quarter 2015

Fund Performance^{1,2}

Platinum Services Plan Service Report

1st Quarter 2015

Target-Risk/Target-Date Fund Returns

Fund Name	Mo Overall	rningstar⁰ 3 Year		ting 10 Year	1 Yr Return	3 Yr Return	5 Yr Return	10 Yr Return	Rtrn Since Inception	Inception Date
Vantagepoint Milestone 2045 ^{5,12} S&P 500 Index Milestone 2045 Custom Benchmark Morningstar Target Date 2041-2045	4	4	4		6.87 12.73 9.79 6.76	12.47 16.11 14.73 10.99	11.06 14.47 12.86 10.22	 8.01 6.68	11.59	1/4/2010
Vantagepoint Milestone 2050 ^{5,12} S&P 500 Index					6.86 12.73	 16.11	 14.47	 8.01	14.45	9/11/2012
Milestone 2050 Custom Benchmark Morningstar Target Date 2046-2050					9.79 6.95	 10.71	 9.81	 6.24		

All data on page is as of March 31, 2015 See disclosure at end of chapter.



Fund Summary^{1,2}

Summary Table

Plan Option	Morningstar® Category	Peer Ranking over last 3 years (Percentile)	Peer Ranking over last 5 years (Percentile)	Peer Ranking over last 10 years (Percentile)	Comparative Risk Relative to Funds in Category over last 3 years
Vantagepoint Milestone Ret Inc. ^{5,12}	Retirement Income	87/150 (58%)	97/136 (71%)	21/55 (37%)	Below Average
Vantagepoint Milestone 2010 ^{5,12}	Target Date 2000-2010	53/116 (45%)	55/109 (50%)	8/38 (19%)	Average
Vantagepoint Milestone 2015 ^{5,12}	Target Date 2011-2015	46/125 (36%)	51/116 (44%)	5/23 (19%)	Average
Vantagepoint Milestone 2020 ^{5,12}	Target Date 2016-2020	51/194 (26%)	59/165 (36%)	5/55 (8%)	Above Average
Vantagepoint Milestone 2025 ^{5,12}	Target Date 2021-2025	44/144 (30%)	42/112 (37%)́	7/23 (28%)	Average
Vantagepoint Milestone 2030 ^{5,12}	Target Date 2026-2030	42/194 (22%)	41/165 (25%)	4/55 (6%)	Above Average
Vantagepoint Milestone 2035 ^{5,12}	Target Date 2031-2035	32/144 (22%)	26/112 (23%)	4/23 (14%)	Above Average
Vantagepoint Milestone 2040 ^{5,12}	Target Date 2036-2040	25/193 (13%)	22/164 (13%)	4/50 (7%)	Above Average
Vantagepoint Milestone 2045 ^{5,12}	Target Date 2041-2045	20/143 (14%)	23/111 (20%)		Above Average
Vantagepoint Milestone 2050 ^{5,12}	Target Date 2046-2050				

All data on page is as of March 31, 2015

See disclosure at end of chapter.



1st Quarter 2015

Platinum Services Plan Service Report

1st Quarter 2015

¹ Morningstar places funds in certain categories based on the fund's historical portfolio holdings. Placement of a fund in a particular Morningstar category does not mean that the fund will remain in that category or that it will invest primarily in securities consistent with its Morningstar category. A fund's investment strategy and portfolio holdings are governed by its prospectus, guidelines or other governing documents, not its Morningstar category.

The source for this information is Morningstar, Inc. Copyright © 2015 Morningstar, Inc.® All Rights Reserved. The information contained herein: (1) is proprietary to Morningstar and/or its content providers; (2) may not be copied or distributed; and (3) is not warranted to be accurate, complete or timely. Neither Morningstar nor its content providers are responsible for any damages or losses arising from any use of this information. Morningstar, Inc. is a global investment research firm that is not affiliated with ICMA-RC. ICMA-RC does not independently verify Morningstar data.

ICMA-RC's identified fund line-up is a committment to administer these funds for the plan, not advice to the plan sponsor on the composition of the plan's fund line-up. ICMA-RC provides plan sponsors fund information to assist them in meeting their fiduciary responsibility in managing the plan. The plan sponsor retains the obligation to prudently select and monitor the investment funds it offers to plan participants. ICMA-RC may adjust fees commensurate with changes in revenue from alternative funds selected by the plan sponsor from ICMA-RC's mutual fund platform.

² For each fund with at least a three-year history, Morningstar calculates a Morningstar Rating[™] based on a Morningstar Risk-Adjusted Return measure that accounts for variation in a fund's monthly performance (including the effects of sales charges, loads, fee waivers, and redemption fees), placing more emphasis on downward variations and rewarding consistent performance. The top 10% of funds in each category receive 5 stars, the next 22.5% receive 4 stars, the next 35% receive 3 stars, the next 22.5% receive 2 stars and the bottom 10% receive 1 star. The Overall Morningstar Rating for a fund is derived from a weighted average of the performance figures associated with its three-, five- and ten-year (if applicable) Morningstar Rating metrics. For funds with loads, the Morningstar rating on a load-waived basis is provided, when available. Load-waived ratings do not include any front- or back-end sales loads and are intended for investors that have access to such purchase terms. Funds with loads are waived for plans administered by ICMA-RC. Past performance is no guarantee of future results.

The percentile ranking is based on Total Return relative to all funds in the same Morningstar category. The highest (or most favorable) percentile rank is 1 and the lowest (or least favorable) percentile rank is 100. The top-performing fund in a category will always receive a rank of 1. Past performance is no indicator or guarantee of future results.



1st Quarter 2015

Platinum Services Plan Service Report

The number of funds in Morningstate categories as of 05/01/2015, is provided below.	$^{2 \text{ Cont.}}$ The number of funds in Morningstar® categories as of 03/31/2015, is provided below:
---	--

Morningstar® Category	3-Year	5-Year	10-Year	Morningstar® Category	3-Year	5-Year	10-Year
Aggressive Allocation	349	310	198	Moderate Allocation	787	697	444
Communications	33	33	19	Multisector Bond	208	165	97
Conservative Allocation	632	521	262	Natural Resources	140	110	54
Diversified Emerging Markets	528	341	162	Real Estate	234	190	150
Equity Precious Metals	71	67	51	Retirement Income	150	136	55
Financial	93	86	65	Short Government	113	108	92
Foreign Large Blend	635	566	308	Short-Term Bond	449	390	273
Foreign Large Growth	293	277	175	Small Blend	620	559	360
Foreign Large Value	305	259	130	Small Growth	656	577	402
Foreign Small/Mid Blend	70	58	24	Small Value	362	297	201
Foreign Small/Mid Growth	127	103	62	Target Date 2000 – 2010	116	109	38
Foreign Small/Mid Value	46	35	20	Target Date 2011 – 2015	125	116	23
Global Real Estate	181	154	40	Target Date 2016 – 2020	194	165	55
Health	120	114	95	Target Date 2021 – 2025	144	112	23
High Yield Bond	595	501	350	Target Date 2026 – 2030	194	165	55
Inflation-Protected Bond	192	174	87	Target Date 2031 – 2035	144	112	23
Intermediate Government	300	273	217	Target Date 2036 – 2040	193	164	50
Intermediate-Term Bond	905	803	584	Target Date 2041 – 2045	143	111	13
Large Blend	1,333	1,184	808	Target Date 2046 – 2050	173	127	7
Large Growth	1,551	1,328	915	Target Date 2051 +	108	43	N/A
Large Value	1,125	991	689	Technology	194	186	147
Long Government	28	27	19	Utilities	63	58	52
Long-Term Bond	23	18	5	World Allocation	459	327	166
Mid-Cap Blend	319	268	168	World Bond	298	232	138
Mid-Cap Growth	655	586	436	World Stock	903	702	350
Mid-Cap Value	415	349	232				

³ American Century® is a registered trademark of American Century Services Corporation.

⁴ T. Rowe Price® is a registered trademark of T. Rowe Price Group, Inc. - all rights reserved.

⁵ The fund is not a complete solution for all of your retirement savings needs. An investment in the fund includes the risk of loss, including near, at or after the target date of the fund. There is no guarantee that the fund will provide adequate income at and through an investor's retirement. Selecting the fund does not guarantee that you will have adequate savings for retirement.



Platinum Services Plan Service Report

1st Quarter 2015

- ⁶ Funds that invest primarily in small-capitalization companies involve greater risk than is customarily associated with investments in larger, more established companies. Equity securities of small-capitalization companies are generally subject to greater price volatility than those of larger companies due to less certain growth prospects, the lower degree of liquidity in the markets for their securities, and the greater sensitivity of smaller companies to changing economic conditions. Also, small-capitalization companies may have more limited product lines, fewer capital resources and less experienced management than larger companies.
- ⁷ VT PLUS Fund return is annualized for all periods.
- ⁸ CD Accounts are issued by Bank of America, N.A. ("Bank"), a member of the FDIC, and are available as VantageTrust investment options. CD Account deposits of up to \$250,000 are insured by the FDIC, subject to certain limitations. Amounts to be invested in CD Accounts are initially held in the Bank's Money Market Deposit Account ("MMDA") and earn the Bank's MMDA rate. At the end of the open investment window, assets are transferred to the CD Account where interest is credited daily and compounded monthly.

Certificate of Deposit Accounts (CD Accounts) Annual Percentage Rates (APRs) and Annual Percentage Yields (APYs) are valid for the purchases made within the related open investment window and assume principal and interest remain in the account until maturity. Withdrawals and penalties will reduce earnings on the account. Please be advised, there may be associated penalties for withdrawing from a CD Account prior to the maturity date. For more information regarding CD Accounts, please contact Investor Services at 800-669-7400.

- ⁹ The VantageTrust Cash Management Fund is invested in a single registered mutual fund, the Dreyfus Cash Management Fund. Investments in the fund are not insured or guaranteed by the Federal Deposit Insurance Corporation or any other government agency. Although the Dreyfus Cash Management Fund seeks to preserve the value of the fund at \$1.00 per share, it is possible to lose money by investing in the fund. The 7-Day Yield more closely reflects the Fund's current earnings than the quotation of total return.
- ¹⁰ A fixed income fund is subject to credit risk and interest rate risk. Credit risk is when an issuer of a fixed income security may be unable or unwilling to make payments of principal or interest to the holders of these securities or may declare bankruptcy. Fixed income securities fluctuate in value as interest rates change. When interest rates rise, the market prices of fixed income securities will usually decrease; when interest rates fall, the market prices of fixed income securities usually will increase.

¹¹ Funds that invest in foreign securities are exposed to the risk of loss due to political, economic, legal, regulatory, and operational uncertainties; differing accounting and financial reporting standards; limited availability of information; currency fluctuations; and higher transaction costs. Investments in foreign currencies or securities denominated in foreign currencies (including derivative instruments that provide exposure to foreign currencies) may experience gains or losses solely based on changes in the exchange rate between foreign currencies and the U.S. dollar. The risk of investing in foreign securities may be greater with respect to securities of companies located in emerging market countries. The value of developing or emerging market currencies may fluctuate more than the currencies of companies with more mature markets.



- ¹² The expense ratio for a "fund of funds" includes acquired fund fees and expenses, which are expenses incurred indirectly by the fund through its ownership in other mutual funds.
- ¹³ Sector funds tend to be riskier and more volatile than the broad market because they are generally less diversified and more volatile than other mutual funds.
- ¹⁴ An investment in this Fund is not insured or guaranteed by the Federal Deposit Insurance Corporation or any other government agency. Although the Fund seeks to preserve the value of your investment at \$1.00 per share, it is possible to lose money by investing in the Fund. The 7-Day Yield more closely reflects the Fund's current earnings than the quotation of total return.
- ¹⁵ The Hueler Analytics Stable Value Pooled Fund Comparative Universe represents the performance returns of actual stable value pooled funds, and its Index is the stable value industry benchmark used by many institutional investors, consultants, advisors and plan sponsors for monitoring stable value pooled funds. Rankings are derived by ICMA-RC from data provided by Hueler Analytics, Inc., a technology and research firm covering stable value returns used in the Universe and in the Rankings do not include plan administration fees, adviser expenses, or other stable value fund costs - actual performance experienced by participants would be commensurately lower. The highest (or most favorable) percentile rank is 1 and the lowest (or least favorable) percentile rank is 100. The top-performing fund in a category will always receive a rank of 1. As of March 31, 2015, the universe contained 15 funds with 1-year returns, 15 funds with 3-year returns, 15 funds with 5-year returns, and 14 funds with 10-year returns. Past performance is no guarantee of future results.
- ¹⁶ Prudential Retirement Insurance and Annuity Company (Prudential), CA COA #08003, Hartford, CT. Neither Prudential nor ICMA-RC guarantees the investment performance or return on contributions to Prudential's Separate Account. You should carefully consider the objectives, risks, charges, expenses and underlying guarantee features before purchasing this product. Prudential may increase the Guarantee Fee in the future, from 1.00% up to a maximum of 1.50%. Like all variable investments, this Fund may lose value. Availability and terms may vary by jurisdiction; subject to regulatory approvals. Annuity contracts contain exclusions, limitations, reductions of benefits and terms for keeping them in force. Guarantees are based on Prudential's claims-paying ability. This annuity is issued under Contract form # GA-2020-TGWB4-0805-RC. ICMA-RC provides recordkeeping services to your Plan and is the investment manager of the underlying Prudential separate account. Prudential or its affiliates may compensate ICMA-RC for providing these and related administrative services in connection with the Fund. Variable annuities are suitable for long-term investing, particularly retirement savings. ©2015 Prudential, the Prudential logo, and the Rock symbol and Bring Your Challenges are service marks of the Prudential Insurance Company of America, Newark, NJ, and its related entities, registered in many jurisdictions worldwide. Note: Participants who are interested in the VT Retirement IncomeAdvantage Fund Important Considerations document, before investing.
- ¹⁷ Funds that invest primarily in mid-capitalization companies involve greater risk than is customarily associated with investments in larger, more established companies. Equity securities of mid-capitalization companies generally trade in lower volume and are generally subject to greater and less predictable price changes than the securities of larger companies.



Platinum Services Plan Service Report

1st Quarter 2015

- ¹⁸ Funds that invest primarily in high yield bonds (bonds that are rated below investment grade and also known as "junk bonds") are subject to additional risk as these high yield bonds are considered speculative and involve a greater risk of default than "investment grade" securities. The values of these securities are particularly sensitive to changes in interest rates, issuer creditworthiness, and economic and political conditions. The market prices of these securities may decline significantly in periods of general economic difficulty, may be harder to value, and may be less liquid than higher rated securities.
- ¹⁹ Certain funds may be subject to style risk, which is the possibility that the investment style of its investment adviser will trail the returns of the overall market. In the past, different types of securities have experienced cycles of outperformance and underperformance in comparison to the market in general. For example, growth stocks have performed best during the later stages of economic expansion and value stocks have performed best during periods of economic recovery. Both styles may go in and out of favor. When the investing style used by a fund is out of favor, that fund is likely to underperform other funds that use investing styles that are in favor.



II. Plan Activity

1st Quarter 2015

Platinum Services Plan Service Report

Plan Type	Plan Number	Plan Name	Assets	Participants
RHS	801712	VMERS	\$12,210,072	4220
Total			\$12,210,072	4220

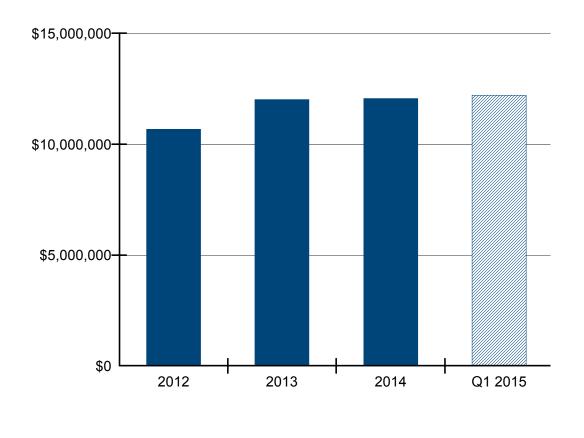


Data on all subsequent pages is aggregated by plan type for plans with five or more participants.

RHS Plan Asset Trends (as of March 31, 2015)

Platinum Services Plan Service Report

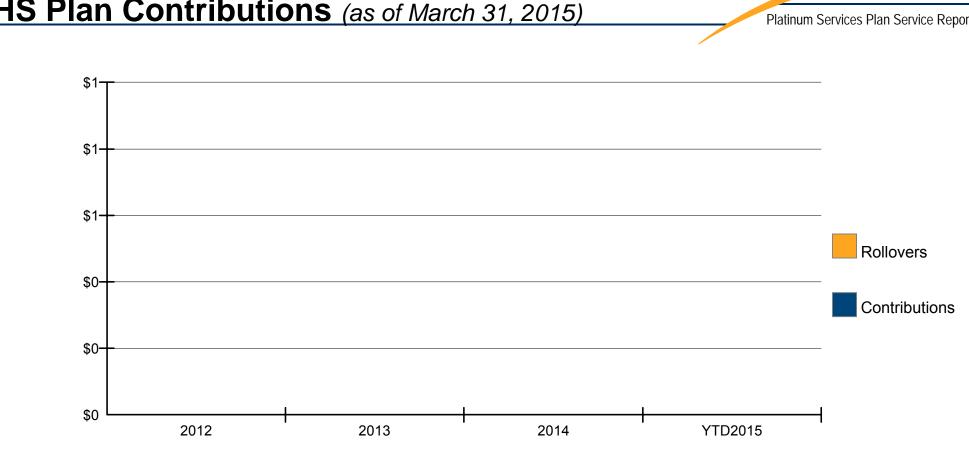
1st Quarter 2015



Assets \$10,666,69	5 \$12,011,534	\$12,055,221	\$12,210,072
--------------------	----------------	--------------	--------------

The overall value of VERMONT MUNICIPAL EMPLOYEES RET SYSTEM's RHS plan increased to \$12,210,072 from \$12,055,221 since December 2014, a rise of 1.3%. Over the period of time since December 31, 2012, assets have increased 14.5%.





Contributions	\$0	\$0	\$0	\$0
Rollovers	\$0	\$0	\$0	\$0
Loan Repayments	\$0	\$0	\$0	\$0
Total*	\$0	\$0	\$0	\$0
Active Participants	0	0	0	NA
Average Contribution*	NA	NA	NA	NA

*Please note that Rollovers are excluded from this calculation.

For Plan Sponsor Use Only

1st Quarter 2015

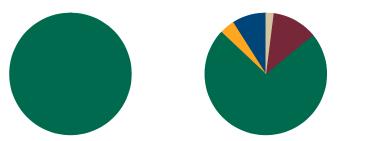


RHS Plan Asset Allocation (as of March 31, 2015)

Your RHS Plan Total ICMA-RC RHS Clients

March 31, 2014

Stable Value/Cash Management	0.00%	10.00%
Bond	0.00%	4.00%
Guaranteed Lifetime Income	0.00%	0.00%
Balanced/Asset Allocation	100.00%	73.00%
U.S. Stock	0.00%	11.00%
International/Global Stock	0.00%	2.00%
Specialty	0.00%	0.00%



March 31, 2015

Stable Value/Cash Management	0.00%	9.00%
Bond	0.00%	4.00%
Guaranteed Lifetime Income	0.00%	0.00%
Balanced/Asset Allocation	100.00%	73.00%
U.S. Stock	0.00%	12.00%
International/Global Stock	0.00%	2.00%
Specialty	0.00%	0.00%

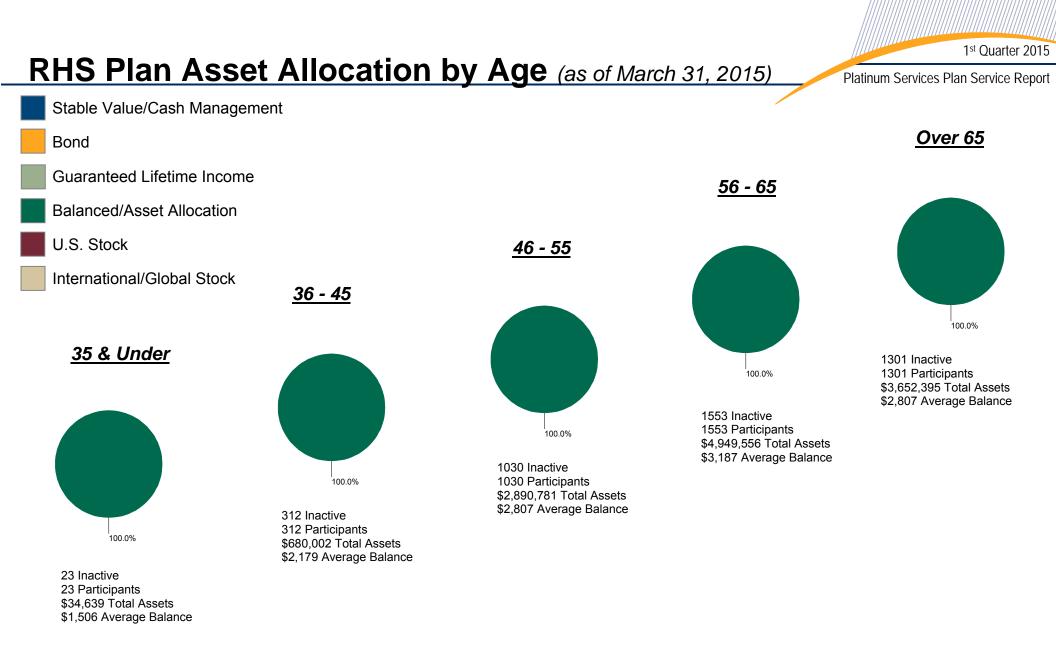
Note: Asset allocation for all clients except Washington State.

For Plan Sponsor Use Only



Platinum Services Plan Service Report

1st Quarter 2015



Data for participants invested in one fund excludes funds in the Target Risk and Target Date category.

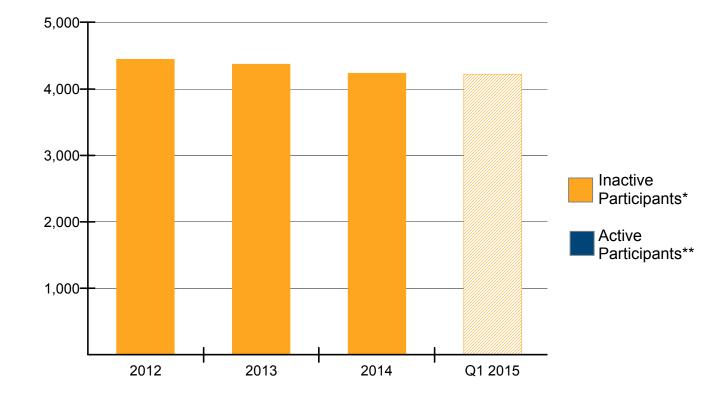
For Plan Sponsor Use Only



RHS Plan Participation Trends (as of March 31, 2015)

Platinum Services Plan Service Report

1st Quarter 2015



Inactive	4441	4369	4236	4220
Active	0	0	0	0
Total	4441	4369	4236	4220

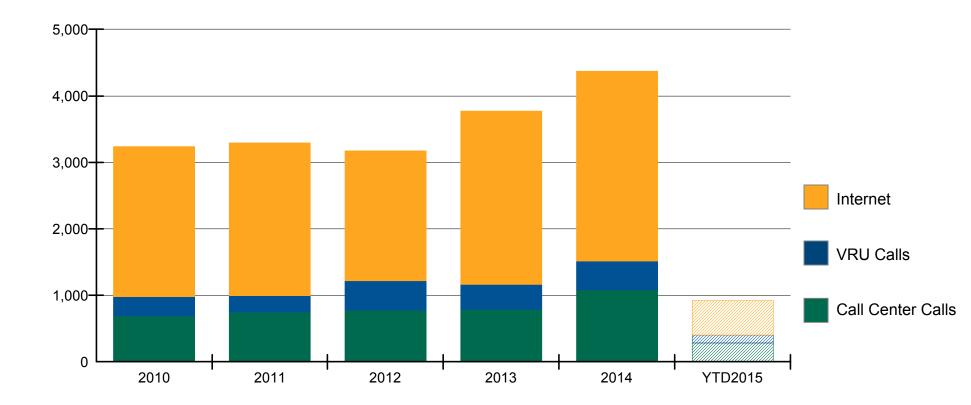
*Inactive Participants--participants who have a balance and did not make a contribution to the plan within the last 12 months. **Active Participants--participants who have a balance and made a contribution to the plan within the last 12 months.



1st Quarter 2015

RHS Plan Service Usage (as of March 31, 2015)

Platinum Services Plan Service Report



Internet	2265	2296	1954	2608	2860	526
VRU	286	254	440	383	430	116
Call Center	690	741	780	781	1079	282
Total	3241	3291	3174	3772	4369	924

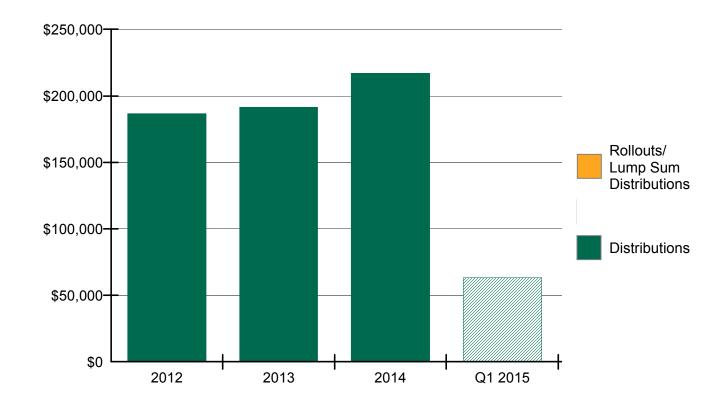
The chart above provides the number of contacts made by your RHS plan participants to ICMA-RC using several media — online using our Account Access participant Web site, VantageLine voice response unit, or call center representatives.



RHS Plan Withdrawal Trends (as of March 31, 2015)

Platinum Services Plan Service Report

1st Quarter 2015



Rollouts	\$0	\$0	\$0	\$0
Loans	\$0	\$0	\$0	\$0
Distributions/ Lump Sum	\$186,474	\$191,466	\$216,846	\$63,092
Total	\$186,474	\$191,466	\$216,846	\$63,092
# of Rollouts	0	0	0	0
# of Distributions	534	563	624	179
Total	534	563	624	179



For Plan Sponsor Use Only

RHS Plan Activity

Plan Summary

VERMONT MUNICIPAL EMPLOYEES RET SYSTEM'S RHS plan has ten balanced funds for investment options. Overall, the plan has 100% in its balanced funds.

Over the last quarter with regard to market value, balanced funds grew by \$259,652. On a net cash flow basis (contribution, plus net transfers less withdrawals), balanced funds dropped \$89,087. Since December 2014, the VERMONT MUNICIPAL EMPLOYEES RET SYSTEM's RHS plan's overall value saw an increase of 1.3% to \$12,210,072 from \$12,055,221.

	Quarter Start Assets	Quarter Contributions	Quarter Withdrawals	Quarter Net Fund Transfers	Quarter Earnings	Quarter End Assets	Quarter End % of Assets	Quarter End Participants w/ Balance In Fund
Vantagepoint Milestone Ret Inc	\$1,481,216	-\$1,650	-\$33,897	\$5,297	\$24,639	\$1,470,881	12.05%	589
Vantagepoint Milestone 2010	1,437,376	-	-18,922	-3,600	27,923	1,440,079	11.79%	470
Vantagepoint Milestone 2015	2,113,054	-	-29,039	4,747	41,466	2,127,533	17.42%	693
Vantagepoint Milestone 2020	2,671,632	-	-3,530	-	59,116	2,724,959	22.32%	822
Vantagepoint Milestone 2025	2,075,517	-	-1,063	-6,444	48,515	2,114,908	17.32%	728
Vantagepoint Milestone 2030	1,268,611	-	-987	-	31,970	1,298,628	10.64%	469
Vantagepoint Milestone 2035	665,004	-	-	-	17,058	681,563	5.58%	269
Vantagepoint Milestone 2040	263,248	-	-	-	6,875	269,926	2.21%	131
Vantagepoint Milestone 2045	78,457	-	-	-	2,062	80,461	0.66%	49
Vantagepoint Milestone 2050	1,106	-	-	-	29	1,134	0.01%	1
Total	\$12,055,221	-\$1,650	-\$87,438	-	\$259,652	\$12,210,072	100.00%	4221



1st Quarter 2015

III. Fee Disclosure

1st Quarter 2015

Platinum Services Plan Service Report

1st Ouarter 2015

Overview of Services Provided by ICMA-RC

ICMA-RC provides your RHS plan the following administration, record keeping and education services:

- Participant enrollment services
- Establishment/maintenance of participant accounts reflecting amounts contributed, income, gains/losses credited and amounts disbursed
- Maintenance of Website, electronic data transfer (from employers) media, as well as toll-free Call Center and VRU for the receipt of participant and employer instructions
- Allocation of plan contributions received in good order by 4:00pm ET according to participant instructions or to the default option selected by the employer for the plan
- Implementation of participant fund transfer instructions received in good order by 4:00 p.m. ET at the price as of the close of business
- Distribution of assets to participants and beneficiaries in accordance with Internal Revenue Code and plan document
- Implementation of daily net transactions with underlying and outside fund companies on an omnibus basis
- Maintenance of fund holdings and transaction activity on our system on an allocated basis
- Delivery of quarterly plan sponsor and participant statements by mail or online at the recipient's direction
- Online access to an extensive range of reports as well as transaction capabilities for plan sponsors and participants
- Provision of extensive online and hard copy educational materials
- Access to educational seminars and individual consultations by professional and knowledgeable representatives
- Administration of a fund lineup selected by the plan sponsor from the fund platform made available by ICMA-RC



1st Quarter 2015

Platinum Services Plan Service Report

Statement Regarding Fiduciary/Investment Advisory Services

ICMA-RC generally acts in a non-fiduciary capacity as record keeper and administrator for the plans. The following are the only circumstances in which we act as a fiduciary:

ICMA-RC Advisory Services under Guided Pathways Program

ICMA-RC acts as investment adviser under the Guided Pathways^{®²} program, a platform for the delivery of a suite of advisory services available to Participants in retirement plans administered by ICMA-RC. These services include:

Managed Accounts – discretionary, on-going allocation of assets among mutual funds and other pooled investment vehicles available within a Participant's Retirement Plan;

Fund Advice – nondiscretionary, point-in-time, individualized recommendations to Participants looking for help in selecting specific mutual fund investments for their accounts from among the investment options made available through their Retirement Plan; and

Asset Class Guidance – nondiscretionary, point-in-time, individualized asset allocation recommendations for Participants looking for assistance in selecting Retirement Plan investments at the asset category level.

As part of Guided Pathways^{®²}, ICMA-RC has entered into a contract with Ibbotson Associates, Inc. ("Ibbotson"), an SEC registered investment adviser and wholly owned subsidiary of Morningstar Associates, under which Ibbotson serves as the Independent Financial Expert ("IFE"). In its role as IFE, Ibbotson develops asset class allocation models. Furthermore, for each Plan, Ibbotson develops a fund-specific allocation model for each of the asset class allocation models.

For Participants who select Managed Accounts discretionary management, ICMA-RC, based on the recommendation of Ibbotson, determines which fund-specific asset allocation model is most appropriate given the Participant's financial situation, investment time horizon, and other relevant factors. For those opting for nondiscretionary Fund Advice, the service recommends the appropriate fund-specific asset allocation model, and Participants choose whether to implement the recommendation. For Asset Class Guidance, the service suggests the appropriate asset-class level allocation model, and Participants the recommended asset-class level allocation; and (2) the specific funds to use to populate the recommended asset classes.



1st Quarter 2015

Platinum Services Plan Service Report

Retirement Readiness Reports

At the request of a Plan Sponsor, ICMA-RC may provide Retirement Readiness Reports ("Reports") to all full-time employees of the plan sponsor (both existing plan participants and non-participants). These Reports include: 1) a forecast of an employee's income at retirement in relation to a retirement income objective provided by the plan sponsor; 2) a set of recommendations (including potential changes in savings rate) to help the employee reach this retirement income objective; and 3) an asset allocation recommendation based on certain employee specific data. For existing plan participants, the Report will also include a fund specific investment recommendation based on the available investment options in the plan. ICMA-RC has engaged lbbotson² to generate the investment recommendations in the Report. Ibbotson uses the same investment methodologies and software to generate the Report that it uses for the Guided Pathways® program, described above.

ICMA-RC Advisory Services to EIP Advisor Client

ICMA-RC offers non-discretionary investment advisory services to public employers who pre-fund their Other Post-Employment Benefits (OPEB) such as post-employment healthcare. The advice is provided by ICMA-RC associates in our Investment Division who hold the Chartered Financial Analyst® designation and is limited to unaffiliated, third-party, registered mutual funds and exchange-traded funds. It includes assistance in drafting investment policy statements; recommendations regarding asset allocation; assistance in selecting investments in mutual funds; identification of investment benchmarks; portfolio performance analysis and reporting; and reviews of the performance of the investment manager(s) selected. The advice is tailored to the individual needs of each OPEB client as outlined in its investment policy statement. Each OPEB client is ultimately responsible for the selection of investments held in its portfolio and can impose restrictions on investing in these vehicles.

ICMA-RC Advisory Services to Vantage Trust Company, LLC

ICMA-RC, in its capacity as an investment adviser registered with the SEC, provides investment advisory, management, and administrative services to Vantage Trust Company, LLC ("VTC") in respect to the collective investment funds and other investment options it makes available to participants through VantageTrust. VTC is a New Hampshire non-depository trust company and a wholly-owned subsidiary of ICMA-RC. VTC is the sole trustee of VantageTrust, a trust established and maintained for the purpose of commingling assets of state and local government qualified retirement and deferred compensation plans.

Vantagepoint Investment Advisers, LLC ("VIA")

VIA, a wholly-owned subsidiary of ICMA-RC and also an SEC-registered investment adviser, serves as the investment adviser to The Vantagepoint Funds, the underlying funds of the VantageTrust Vantagepoint Funds available as investment options to qualified and deferred compensation plan participants through VantageTrust. The Vantagepoint Funds is an SEC-registered series investment company with each fund in the series having a different investment objective and strategy. Pursuant to its written advisory agreement with The Vantagepoint Funds, VIA, with the consent and approval of The Vantagepoint Funds' Board of Directors, enters into agreements with subadvisers for the performance of some or all of VIA's duties and responsibilities to the Funds. VIA retains the responsibility and authority to monitor and review the performance of each subadviser.



1st Quarter 2015

Platinum Services Plan Service Report

Group Annuity Contract Separate Account

ICMA-RC provides investment advisory and management services with respect to the insurance company separate account that is the underlying investment of the group annuity contract issued to VantageTrust Company, LLC in connection with the VantageTrust Retirement IncomeAdvantage Fund. ICMA-RC is responsible, among other things, for investing and reinvesting assets of the separate account in accordance with the investment guidelines; maintaining the separate account asset allocation within the specified target percentages and tolerances; voting all proxies and taking all other investor actions with respect to the securities in the separate account; and meeting with the independent insurance company to review the performance of the separate account and the underlying investments.



1st Quarter 2015

Platinum Services Plan Service Report

Compensation Received by ICMA-RC

ICMA-RC receives compensation for the services it provides in the following manner:

Fees Deducted from Participant Accounts: ICMA-RC may be compensated for record keeping services with the following explicit fees deducted from participant accounts:

- Per Participant fees A flat fee charged to each participant account with a balance in the plan for administration or record keeping services. Has a greater impact, as a fraction of account balance, on participants with smaller assets.
- Administration fees An asset-based fee for record keeping services that may be deducted directly from participant accounts in certain plans
 administered by ICMA-RC.
- Ancillary service fees Fees deducted from plan participant accounts to pay for services chosen by participants, including financial plans, loans, online investment advice, Managed Accounts² and self-directed brokerage accounts made available by ICMA-RC and the plan.

Compensation Received from Funds Made Available by the Plan: ICMA-RC and its affiliates may be compensated for record keeping and investment advisory services from the mutual funds it administers:

- Record keeping fees Deducted from the assets of some mutual funds or collective investment funds, these 12b-1, shareholder servicing, transfer agency and/or administration fees are paid by VantageTrust Company, LLC, the fund or fund company to ICMA-RC for services rendered by ICMA-RC to the Fund and to the plans and participants that invest in the fund directly or through the VantageTrust Funds. The amounts listed for Vantagepoint and VantageTrust Funds, including the VantageTrust PLUS Fund, include all non-advisory compensation paid by a fund to ICMA-RC and/or its affiliates.
- Investment advisory fees Consists of compensation paid to Vantagepoint Investment Advisers, LLC ("VIA"), a wholly-owned subsidiary of ICMA-RC and an SEC-registered investment adviser, which serves as the investment adviser to The Vantagepoint Funds, for which ICMA-RC is the sponsor, as well as compensation paid to Vantagepoint Transfer Agents, LLC ("VTA") for other fund services. In addition, this includes compensation paid to ICMA-RC for investment advisory services provided to VantageTrust Company in respect to the collective investment funds and other investment options it makes available to participants through VantageTrust. Investment fees are deducted from fund assets and reflected in the Net Asset Values of the Vantagepoint Funds and the VantageTrust Funds.



Fee and Revenue Summary (RHS Plan)

Platinum Services Plan Service Report

1st Ouarter 2015

Your RHS Plans incur costs for services they receive, including revenue retained by ICMA-RC for record keeping and investment advisory services. As of March 31, 2015, the estimated annual cost to your plan is \$165,298 consisting of \$102,289 from fund fees and expenses (0.84% of plan assets) and \$63,009 of participant account fees.

Out of total estimated plan costs, ICMA-RC received the following estimated annual revenue:

Revenue Source	Record Keeping*	Investment Advisory**	Total	
Funds	\$30,525 (0.25%)	\$34,188 (0.28%)	\$64,713 (0.53%)	
Participant Account Fees	\$63,009	\$0	\$63,009	
Total	\$93,534	\$34,188	\$127,722	

* Fees for record keeping, administration, and education services for participants and plan sponsors.

** Fees paid to ICMA-RC or its affiliates for investment advisory services and other fund services.

Methodology

ICMA-RC estimated its annual compensation as follows:

- Dollar values of record keeping and investment advisory revenue were estimated by multiplying the quarter-ending balance and the annualized percentage of assets each fund company has stated it intends to pay as compensation as of the date of the report. Results of this calculation for each fund were aggregated by product type to derive the total estimated revenue in dollars for the past 12 months.
- Estimated annual revenue as a percent of plan assets was calculated by dividing the total estimated dollar value by the quarterending balance for the plan as of the date of the report.

Participant usage fees were actual fees charged to participant accounts for the current quarter-ending period.

All data on page is as of March 31, 2015



Fund Costs and ICMA-RC Revenue (RHS Plan)

Platinum Services Plan Service Report

1st Ouarter 2015

			Plan Expenses ICMA-RC G		Gross Revenue			
Fund ¹	Morningstar Category ¹⁶	Quarter-End Assets	Net Expense Ratio	Estimated Expense Cost	Record Keeping ^{*,3}	Estimated Annual Revenue	Investment Advisory**	Estimated Annual Revenue
Target-Risk/Target-Date Vantagepoint Milestone Ret Inc ^{9,12} Vantagepoint Milestone 2010 ^{9,12} Vantagepoint Milestone 2020 ^{9,12} Vantagepoint Milestone 2025 ^{9,12} Vantagepoint Milestone 2030 ^{9,12} Vantagepoint Milestone 2035 ^{9,12} Vantagepoint Milestone 2040 ^{9,12} Vantagepoint Milestone 2040 ^{9,12} Vantagepoint Milestone 2050 ^{9,12} Total Quarter-End Assets: Total Fees and Expenses to Plan: Total Recordkeeping Revenue Reta Total Investment Advisory Revenue		\$1,470,881 \$1,440,079 \$2,127,533 \$2,724,959 \$2,114,908 \$1,298,628 \$681,563 \$269,926 \$80,461 \$1,134 \$12,210,072	0.81% 0.82% 0.83% 0.85% 0.87% 0.88% 0.90% 0.98% 1.10%	\$11,914 \$17,446 \$22,617 \$17,977 \$11,298 \$5,998 \$2,429 \$789 \$12 \$102,289	0.25% 0.25% 0.25% 0.25% 0.25% 0.25% 0.25% 0.25% 0.25%	\$3,677 \$3,600 \$5,319 \$6,812 \$5,287 \$3,247 \$1,704 \$675 \$201 \$3 \$30,525	0.28% 0.28% 0.28% 0.28% 0.28% 0.28% 0.28% 0.28% 0.28% 0.28%	\$4,118 \$4,032 \$5,957 \$7,630 \$5,922 \$3,636 \$1,908 \$756 \$225 \$3 \$3 \$34,188
All data on page is as	of March 31, 2015							

* Fees for record keeping, administration and education services for participants and plan sponsors. **Fees paid to ICMA-RC or its affiliates for investment advisory and other fund services.

Dollar values of fees and expenses by fund are estimates derived by multiplying the quarter-ending balance and the annualized percentage of assets each fund company has stated it intends to pay as compensation as of the date of the report. This calculation is based on the aggregate data for plans with more than five participants that have the lowest administration fee. Disclosure of gross expenses, net expenses and waivers for each fund immediately follows this table.



For Plan Sponsor Use Only

Fund Costs (RHS Plan)

Platinum Services Plan Service Report

1st Quarter 2015

Fund ¹	Morningstar Category ¹⁶	Gross Expense Ratio	Expense Waiver Amount	Waiver Expiration Date	Net Expense Ratio	Redemption Fee ¹	Trade Restriction ¹
Target-Risk/Target-Date							
Vantagepoint Milestone Ret Inc9,12	Retirement Income	0.81%	0.00%	NA	0.81%	None	None
Vantagepoint Milestone 20109,12	Target Date 2000-2010	0.82%	0.00%	NA	0.82%	None	None
Vantagepoint Milestone 20159,12	Target Date 2011-2015	0.82%	0.00%	NA	0.82%	None	None
Vantagepoint Milestone 20209,12	Target Date 2016-2020	0.83%	0.00%	NA	0.83%	None	None
Vantagepoint Milestone 20259,12	Target Date 2021-2025	0.85%	0.00%	NA	0.85%	None	None
Vantagepoint Milestone 20309,12	Target Date 2026-2030	0.87%	0.00%	NA	0.87%	None	None
Vantagepoint Milestone 20359,12	Target Date 2031-2035	0.88%	0.00%	NA	0.88%	None	None
Vantagepoint Milestone 20409,12	Target Date 2036-2040	0.90%	0.00%	NA	0.90%	None	None
Vantagepoint Milestone 20459,12	Target Date 2041-2045	0.98%	0.00%	NA	0.98%	None	None
Vantagepoint Milestone 20509,12	Target Date 2046-2050	1.55%	0.45%	4/30/2015	1.10%	None	None

All data on page is as of March 31, 2015

See disclosure at end of chapter.



ICMA-RC Participant Account Fees (RHS) Plans

Platinum Services Plan Service Report

\$63,009

1st Quarter 2015

Assessments from Participant Accounts in 12 months ending March 31, 2015

Service	Fee	Number of Assessments	Annual Cost	
Administration Fees (Benefits & N	on-Benefits Eligible)			
Per Participant Fee	\$30 annual fee	3575	\$26,792	
Administration	0.300% (annualized) on assets	17122	\$36,217	

Total Fees from Participant Accounts

All data on page is as of March 31, 2015



Glossary

1st Quarter 2015

Platinum Services Plan Service Report

Ancillary Service Fee – Fees deducted from plan participant accounts to pay for services chosen by participants that are made available by ICMA-RC and the plan

Average Month-End Assets – Average month-end assets in plans for the 12 month period ending on the date of this report.

Administration Fee – An asset-based fee for record keeping services that may be deducted directly from participant accounts in certain plans administered by ICMA-RC.

Contingent Deferred Sales Charges (CDSCs): Some mutual funds may charge investors for marketing costs of up to 8% of assets either at the time an investment is made or when assets are redeemed. In the public sector retirement plan community, these "contingent deferred sales charges" can be charged when participants move to another plan administrator or when the plan sponsor terminates the plan administrator.

Estimated Fund Expense Cost – This simulation is designed to provide an estimate of the cost of fund expenses to your plan, not a calculation of actual expenses incurred. Annualized costs to your plan from fund expenses have been estimated by multiplying the average month-end balance in each fund with the net fund expense ratio as of the date of this report. Actual experience of the plan will vary based on assets in each fund over an annual period and changes that may occur in expense ratios over that period.

Estimated Record Keeping Revenue – This simulation is designed to provide an estimate of revenue received by ICMA-RC for plan and participant services, not a calculation of such revenue received. Annualized record keeping revenue received by ICMA-RC has been estimated by multiplying the average month-end balance in each fund with the annualized record keeping revenue anticipated to be received by ICMA-RC from fund companies based on current contracts with those companies as of the date of this report. Record keeping revenue is paid by fund companies based on calculation methodologies of each fund company. Actual fees and revenue of the plan will vary based on those differing methodologies.

Estimated Investment Advisory Revenue – This simulation is designed to provide an estimate of the investment advisory revenue received by ICMA-RC, not a calculation of actual revenue received. Annualized investment advisory revenue received by ICMA-RC has been estimated by multiplying the average month-end balance in each fund with the annualized investment advisory revenue anticipated to be received by ICMA-RC as of the date of this report. Actual experience of the plan will vary based on those differing methodologies, as well as on the assets in each fund over an annual period.

Expense Waiver Amount – The amount that a service provider or a mutual fund has agreed to waive in order to reduce or limit operating expenses for the fund. Fee waivers may not be available in the future.



Glossary

.

1st Quarter 2015

Platinum Services Plan Service Report

Gross Expense Ratio – The annualized amount, expressed as a percentage of their total investment that investors will pay annually for the mutual fund's operating expenses and management fees before any waivers.

Investment Advice Fee – Annual dollar-based fee for access to independent online investment advice. Some vendors charge the plan a fee for each eligible participant, while other vendors charge a fee only when a participant uses the service.

Investment Advisory Fees – Consists of compensation paid to Vantagepoint Investment Advisers, LLC ("VIA"), a wholly-owned subsidiary of ICMA-RC and an SEC-registered investment adviser, which serves as the investment adviser to The Vantagepoint Funds, for which ICMA-RC is the sponsor, as well as compensation paid to Vantagepoint Transfer Agents, LLC ("VTA") for other fund services. In addition, this includes compensation paid to ICMA-RC for investment advisory services provided to VantageTrust Company, LLC in respect to the collective investment funds and other investment options it makes available to participants through VantageTrust. Investment fees are deducted from fund assets and reflected in the Net Asset Values of the Vantagepoint Funds and the VantageTrust Funds.

Loan Fees – Fees assessed when a participant voluntarily takes a loan from his or her plan account. Vendors typically charge for establishing/reamortizing loans and for maintaining loans. Fees are usually assessed on a flat dollar basis, with start-up fees assessed at the initiation or reamortization of a loan and maintenance fees charged annually.

Managed Accounts Fee – An asset-based fee paid by participants who receive independent managed account services. Fee reductions may be provided when participant accounts reach certain asset levels. Fee is assessed on participant accounts and reported on participant statements.

Morningstar Category – Categories are from Morningstar® as of the date of this report for underlying funds where available. Category for the VT PLUS Fund was determined by ICMA-RC based on fund characteristics. Morningstar®, Inc. is a global investment research firm that is not affiliated with ICMA-RC. Morningstar® used as a source for some data.



Glossary

1st Quarter 2015

Platinum Services Plan Service Report

Net Expense Ratio – The amount shown is the gross expense ratio less any expense waivers. The daily portion of this expense is deducted from the fund prior to the fund company's calculation of the daily price reported to the public.

Per Participant Fee – An explicit flat fee charged to each participant account with a balance in the plan for administration or record keeping services. Has a greater impact, as a fraction of account balance, on participants with smaller assets.

Record keeping Fees – Deducted from the assets of some mutual funds or collective investment trusts, these 12b-1, shareholder servicing, transfer agency and/or administration fees are paid by VantageTrust Company, LLC, the fund or fund company to ICMA-RC for services rendered by ICMA-RC to the Fund and to the plans and participants that invest in the fund directly or through the VantageTrust Funds. The amounts listed for Vantagepoint and VantageTrust Funds, including the VantageTrust PLUS Fund, include all non-advisory compensation paid by a fund to ICMA-RC and/or its affiliates.

Redemption Fee – To discourage frequent trading and reduce the cost of such activity to the fund and its investors, a fund may assess a redemption fee when fund shares, held for less than a minimum period of time, are sold or "redeemed."

Self-Directed Brokerage Fee – Fee assessed when a participant voluntarily uses self-directed brokerage account services that provide access to a wide range of mutual funds and individual securities (if offered by plan). A fee for establishing the account or for maintaining the account may be assessed. The brokerage services vendor will assess additional fees.

Total ICMA-RC Revenue – Summation of all revenue received by ICMA-RC, including record keeping fees and investment advisory fees from proprietary funds managed by ICMA-RC.

Trade Restrictions – As an alternative to assessing redemption fees to discourage frequent trading, funds may require participants to wait a defined period after redeeming shares to transfer assets back into the fund.

Waiver Expiration Date – The date upon which the contractual obligation to provide the waiver lapses.

Waiver Type - Indicates whether the reduction in fund expense ratio is voluntary or contractual.



1

Platinum Services Plan Service Report

1st Ouarter 2015

Please read the fund's prospectus carefully for a complete summary of all fees, expenses, investment objectives and strategies, risks, financial highlights, and performance information. The prospectus contains this and other information about the investment company. Investing involves risk, including possible loss of the amount invested. Investors should carefully consider the information contained in the prospectus before investing. Investing involves risk, including possible loss of the amount invested. Investors should carefully consider the information contained in the prospectus before investing. You can obtain a prospectus, statement of additional information and other information about the Vantagepoint Funds online at <u>www.icmarc.org/vpprospecuts</u>, by calling 800-669-7400 or emailing <u>investorservices@icmarc.org</u>, The Vantagepoint Funds are distributed by ICMA-RC Services LLC, a wholly owned broker-dealer subsidiary of ICMA-RC and member FINRA/SIPC.

Please read Making Sound Investment Decisions: A Retirement Investment Guide and the accompanying VantageTrust Fund Fees and Expenses document ("Guide") carefully for a complete summary of all fees, expenses, investment objectives and strategies, and risks. Investors should carefully consider this information before investing. For a current Guide, contact ICMA-RC by calling 800-669-7400 or log into your account at <u>www.icmarc.org</u>.

Please read the fund's prospectus carefully for a complete summary of all fees, expenses, investment objectives and strategies, risks, financial highlights, and performance information. Investing involves risk, including possible loss of the amount invested. Investors should carefully consider the information contained in the prospectus before investing. You may contact us to obtain a prospectus or to answer questions by calling 800-669-7400, emailing investorservices @icmarc.org, or visiting www.icmarc.org

The source for this information is Morningstar, Inc. Copyright © 2015 Morningstar, Inc.® All Rights Reserved. The information contained herein: (1) is proprietary to Morningstar and/or its content providers; (2) may not be copied or distributed; and (3) is not warranted to be accurate, complete or timely. Neither Morningstar nor its content providers are responsible for any damages or losses arising from any use of this information. Morningstar, Inc. is a global investment research firm that is not affiliated with ICMA-RC. ICMA-RC does not independently verify Morningstar data.

Frequent trading rules are designed to detect and discourage trading activities that may increase costs to all investors. All funds or underlying funds are monitored for frequent trading. Certain funds or underlying funds may impose fees or restrictions to deter frequent trading. Current information about these fees or restrictions can be found in a fund's or underlying fund's prospectus. You may contact us to obtain a prospectus or to answer questions by calling 800-669-7400, emailing investorservices@icmarc.org, or visiting www.icmarc.org . You can obtain information about ICMA-RC's Frequent Trading Policy at www.icmarc.org/frequenttrading.

Certain funds or underlying funds may charge a redemption fee. Current information about redemption fee, if any, will be contained in the fund's or underlying fund's prospectus. You may contact us to obtain a prospectus or to answer questions by calling 800-669-7400, emailing <u>investorservices@icmarc.org</u>, or visiting <u>www.icmarc.org</u>.



Platinum Services Plan Service Report

1st Quarter 2015

- ² Investment advice and analysis tools are offered to participants through ICMA-RC, a federally registered investment adviser. Investment advice is the result of methodologies developed, maintained and overseen by the Independent Financial Expert Ibbotson Associates, Inc. Ibbotson is a federally registered investment adviser and wholly owned subsidiary of Morningstar, Inc. Both Ibbotson and Morningstar are not affiliated with ICMA-RC. All rights reserved. Ibbotson and the Ibbotson logo are trademarks or service marks of Ibbotson Associates, Inc.
- ³ ICMA-RC or its affiliates receive payments from third-party mutual funds that underlie certain VantageTrust Funds that may be available for investment through your plan. These payments are for services rendered by ICMA-RC or its affiliates to plans and participants, and are in the form of 12b-1 fees, service fees, compensation for sub-accounting and other services provided by ICMA-RC or its affiliates.

The revenue amounts listed for VT Vantagepoint Funds and the VT PLUS Fund include all compensation paid by the fund to ICMA-RC and/or its affiliates. This amount includes compensation for investment advisory, transfer agency, and plan/participant services that is included in the daily NAV calculation.

Revenue is subject to change at the discretion of the fund company and is received at various times throughout the course of a year based on the policies of the individual fund companies.

⁴ VT PLUS Fund return is annualized for all periods.

Direct transfers from a stable value fund to competing funds are restricted. Competing funds may include, but are not limited to money market mutual funds, certificates of deposit, stable value funds, investment options that offer guarantees of principal or income, certain short-term bond funds and self-directed brokerage accounts. Certain restrictions may apply when you want to transfer money from a stable value fund to a competing fund. These restrictions generally include waiting periods before transfers can be made back into a stable value fund.

- ⁵ An investment in this Fund is not insured or guaranteed by the Federal Deposit Insurance Corporation or any other government agency. Although the Fund seeks to preserve the value of your investment at \$1.00 per share, it is possible to lose money by investing in the Fund. The 7-Day Yield more closely reflects the Fund's current earnings than the quotation of total return.
- ⁶ The VantageTrust Cash Management Fund is invested in a single registered mutual fund, the Dreyfus Cash Management Fund. Investments in the fund are not insured or guaranteed by the Federal Deposit Insurance Corporation or any other government agency. Although the Dreyfus Cash Management Fund seeks to preserve the value of the fund at \$1.00 per share, it is possible to lose money by investing in the fund. The 7-Day Yield more closely reflects the Fund's current earnings than the quotation of total return.



Platinum Services Plan Service Report

1st Quarter 2015

⁷ CD Accounts are issued by Bank of America, N.A. ("Bank"), a member of the FDIC, and are available as VantageTrust investment options. CD Account deposits of up to \$250,000 are insured by the FDIC, subject to certain limitations. Amounts to be invested in CD Accounts are initially held in the Bank's Money Market Deposit Account ("MMDA") and earn the Bank's MMDA rate. At the end of the open investment window, assets are transferred to the CD Account where interest is credited daily and compounded monthly.

Certificate of Deposit Accounts (CD Accounts) Annual Percentage Rates (APRs) and Annual Percentage Yields (APYs) are valid for the purchases made within the related open investment window and assume principal and interest remain in the account until maturity. Withdrawals and penalties will reduce earnings on the account. Please be advised, there may be associated penalties for withdrawing from a CD Account prior to the maturity date. For more information regarding CD Accounts, please contact Investor Services at 800-669-7400.

- ⁸ A fixed income fund is subject to credit risk and interest rate risk. Credit risk is when an issuer of a fixed income security may be unable or unwilling to make payments of principal or interest to the holders of these securities or may declare bankruptcy. Fixed income securities fluctuate in value as interest rates change. When interest rates rise, the market prices of fixed income securities will usually decrease; when interest rates fall, the market prices of fixed income securities usually will increase.
- ⁹ The expense ratio for a "fund of funds" includes acquired fund fees and expenses, which are expenses incurred indirectly by the fund through its ownership in other mutual funds.
- ¹⁰ American Century® is a registered trademark of American Century Services Corporation.
- ¹¹ T. Rowe Price® is a registered trademark of T. Rowe Price Group, Inc. all rights reserved.
- ¹² The fund is not a complete solution for all of your retirement savings needs. An investment in the fund includes the risk of loss, including near, at or after the target date of the fund. There is no guarantee that the fund will provide adequate income at and through an investor's retirement. Selecting the fund does not guarantee that you will have adequate savings for retirement.
- ¹³ Funds that invest primarily in small-capitalization companies involve greater risk than is customarily associated with investments in larger, more established companies. Equity securities of small-capitalization companies are generally subject to greater price volatility than those of larger companies due to less certain growth prospects, the lower degree of liquidity in the markets for their securities, and the greater sensitivity of smaller companies to changing economic conditions. Also, small-capitalization companies may have more limited product lines, fewer capital resources and less experienced management than larger companies.



Platinum Services Plan Service Report

1st Quarter 2015

- ¹⁴ Funds that invest in foreign securities are exposed to the risk of loss due to political, economic, legal, regulatory, and operational uncertainties; differing accounting and financial reporting standards; limited availability of information; currency fluctuations; and higher transaction costs. Investments in foreign currencies or securities denominated in foreign currencies (including derivative instruments that provide exposure to foreign currencies) may experience gains or losses solely based on changes in the exchange rate between foreign currencies and the U.S. dollar. The risk of investing in foreign securities may be greater with respect to securities of companies located in emerging market countries. The value of developing or emerging market currencies may fluctuate more than the currencies of companies with more mature markets.
- ¹⁵ Sector funds tend to be riskier and more volatile than the broad market because they are generally less diversified and more volatile than other mutual funds.
- ¹⁶ Morningstar places funds in certain categories based on the fund's historical portfolio holdings. Placement of a fund in a particular Morningstar category does not mean that the fund will remain in that category or that it will invest primarily in securities consistent with its Morningstar category. A fund's investment strategy and portfolio holdings are governed by its prospectus, guidelines or other governing documents, not its Morningstar category.
- ¹⁷ Prudential Retirement Insurance and Annuity Company (Prudential), CA COA #08003, Hartford, CT. Neither Prudential nor ICMA-RC guarantees the investment performance or return on contributions to Prudential's Separate Account. You should carefully consider the objectives, risks, charges, expenses and underlying guarantee features before purchasing this product. Prudential may increase the Guarantee Fee in the future, from 1.00% up to a maximum of 1.50%. Like all variable investments, this Fund may lose value. Availability and terms may vary by jurisdiction; subject to regulatory approvals. Annuity contracts contain exclusions, limitations, reductions of benefits and terms for keeping them in force. Guarantees are based on Prudential's claims-paying ability. This annuity is issued under Contract form # GA-2020-TGWB4-0805-RC. ICMA-RC provides recordkeeping services to your Plan and is the investment manager of the underlying Prudential separate account. Prudential or its affiliates may compensate ICMA-RC for providing these and related administrative services in connection with the Fund. Variable annuities are suitable for long-term investing, particularly retirement savings. ©2015 Prudential logo, and the Rock symbol and Bring Your Challenges are service marks of the Prudential Insurance Company of America, Newark, NJ, and its related entities, registered in many jurisdictions worldwide. Note: Participants who are interested in the VT Retirement IncomeAdvantage Fund Important Considerations document, before investing.



Platinum Services Plan Service Report

1st Quarter 2015

¹⁸ Participants can withdraw assets from a CD Account at any time, but withdrawals prior to the maturity date are subject to an early withdrawal penalty equal to 180 days of interest on the amount withdrawn, unless one of the exceptions identified below applies. The interest penalty is calculated as the gross rate of the CD Account (i.e., the net rate plus the Annual CD Administrative Fee).

Transfers from the VT PLUS Fund to CD Accounts are prohibited. Assets must be invested outside of the VT PLUS Fund in a non-competing fund for a period of at least 90 days before being transferred to CD Accounts. ICMA-RC will limit each participant's aggregate investment in CD Accounts to an amount less than \$250,000. This limit includes principal, accrued interest, future interest, and any previously purchased VantageTrust CD Accounts issued by Countrywide Bank or MBNA. If an individual's total investment in CD Accounts exceeds the \$250,000 limit, ICMA-RC will transfer the excess amounts to the Plan's designated maturity fund. Note that ICMA-RC can only limit a participant's aggregate investment in CD Accounts through Plans administered by ICMA-RC.

- ¹⁹ Investment advice and analysis tools are offered to participants through ICMA-RC, a federally registered investment adviser. Investment advice is the result of methodologies developed, maintained and overseen by the Independent Financial Expert Ibbotson Associates, Inc. Ibbotson is a federally registered investment adviser and wholly owned subsidiary of Morningstar, Inc. Both Ibbotson and Morningstar are not affiliated with ICMA-RC. All rights reserved. Ibbotson and the Ibbotson logo are trademarks or service marks of Ibbotson Associates, Inc.
- ²⁰ Underlying mutual fund expenses and plan administration fees still apply. Please read the current applicable prospectus and the VantageTrust Fund Fees and Expenses document accompanying the Making Sound Investment Decisions: A Retirement Investment Guide for a description of these fees and expenses.
- ²¹ ICMA-RC and TD Ameritrade are separate, unaffiliated companies and not responsible for each other's services or policies. Brokerage services are provided by TD Ameritrade, Inc. a registered broker-dealer and member of FINRA/SIPC/NFA TD Ameritrade is a trademark jointly owned by TD Ameritrade IP Company, Inc. and the Toronto-Dominion Bank. Used with permission.
- ²² Funds that invest primarily in mid-capitalization companies involve greater risk than is customarily associated with investments in larger, more established companies. Equity securities of mid-capitalization companies generally trade in lower volume and are generally subject to greater and less predictable price changes than the securities of larger companies.
- ²³ Funds that invest primarily in high yield bonds (bonds that are rated below investment grade and also known as "junk bonds") are subject to additional risk as these high yield bonds are considered speculative and involve a greater risk of default than "investment grade" securities. The values of these securities are particularly sensitive to changes in interest rates, issuer creditworthiness, and economic and political conditions. The market prices of these securities may decline significantly in periods of general economic difficulty, may be harder to value, and may be less liquid than higher rated securities.



1st Quarter 2015

Platinum Services Plan Service Report

²⁴ Certain funds may be subject to style risk, which is the possibility that the investment style of its investment adviser will trail the returns of the overall market. In the past, different types of securities have experienced cycles of outperformance and underperformance in comparison to the market in general. For example, growth stocks have performed best during the later stages of economic expansion and value stocks have performed best during periods of economic recovery. Both styles may go in and out of favor. When the investing style used by a fund is out of favor, that fund is likely to underperform other funds that use investing styles that are in favor.

